



- Field Sales Representatives always on hand to meet customers at offices or on sites.
- Internal Sales Teams willing and able to deal with any queries.
- Qualified schedulers prepare quotations from customer's drawings ensuring the best specification for the project.
- Technical back up to ensure products meet certification and legislative requirements.
- Information frequently fed to customers regarding changes to regulations or standards that could affect our products.
- Bespoke design and sourcing of products to meet the needs of a particular project or design concept.
- After Sales Care.
- Customers are more than welcome to visit our premises in Dewsbury.

In addition we have a wide range of quality products across several ranges so we can offer customers the full package:

- External doorsets.
- Internal doors/door kits.
- Internal ironmongery.
- Eco Products such as rotary dryers, water butts and bird boxes.
- Loft doors, loft ladders and access panels.
- Sealants, fillers and adhesives.
- Ventilation products.
- Builder's metalwork.

Based in Dewsbury, West Yorkshire, we offer nationwide delivery service using mainly our own fleet of vehicles supplemented with third party carriers.



















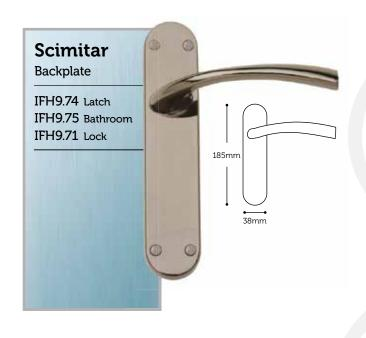


Lever Furniture



Scimitar Range

Three new finishes from an ever popular pattern of lever furniture.





Black Nickel Plated

Satin Chrome

Plated

in six finishes.



Three designs

Polished Chrome **Plated**

Matt Antique

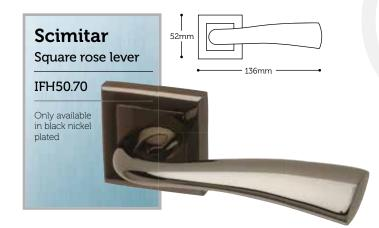














Oro & Oro Designer Collection































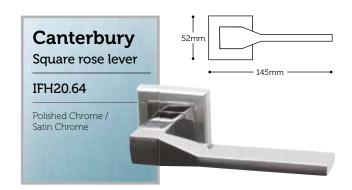





Designer Square Rose Levers


For a contemporary look we offer these square rose lever options.






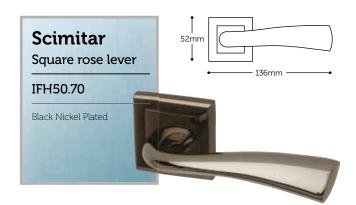










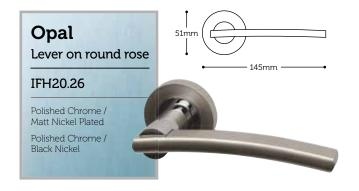


Matching escutcheons & Bathroom Turn / Release sets available.




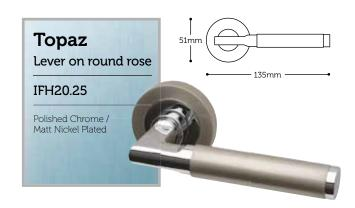
Diamond Collection

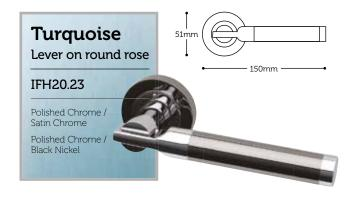
Dual finish lever furniture adds an element of luxury to these screw-on rose lever designs.

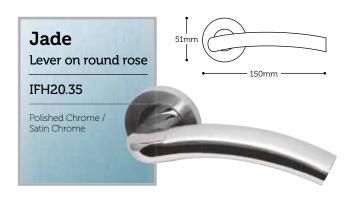


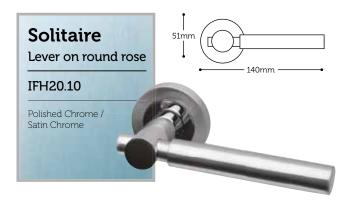


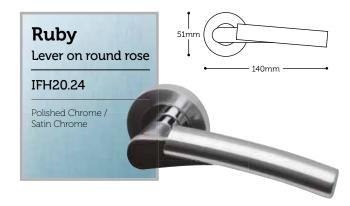








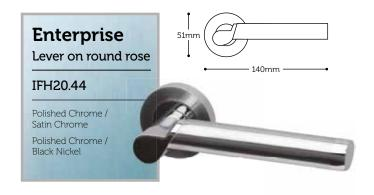


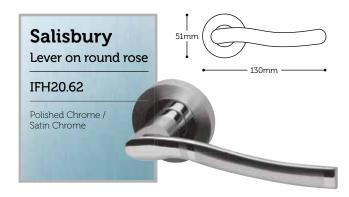


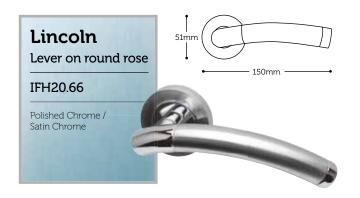
See page 8 for matching Escutcheons & Bathroom Turn / Release sets.

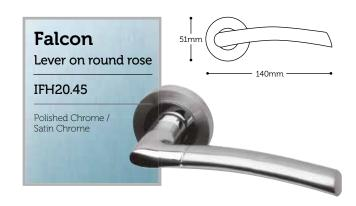
Dual Finish Lever on Rose

Modern sophisticated designs to enhance any interior.




















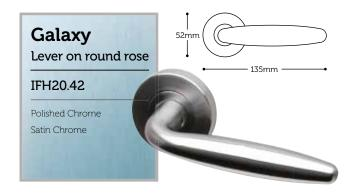
= - Euro Profile

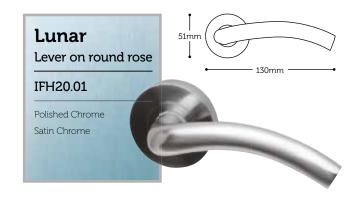
S - Standard Key

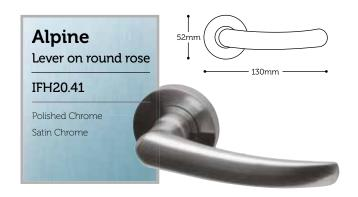


Designer Levers on Round Rose

Ever popular lever on rose designs in single finish adds timeless style to any property.



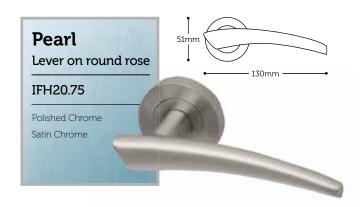


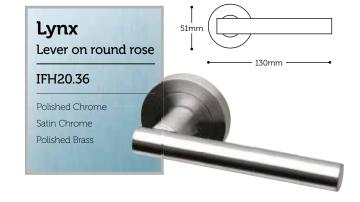






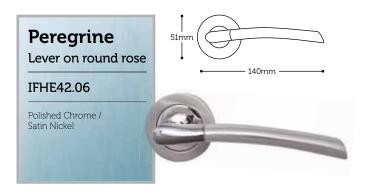






Eco Range

When cost is a concern these designs still offer choice of designer looking levers but at very competitive prices.

















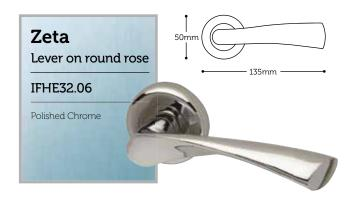
Oval profile available in selected finishes.





Super E-Series

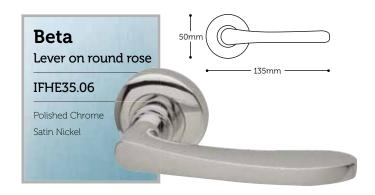
No need to compromise on style even when budgets are tight, this range offers a variety of options at affordable prices.







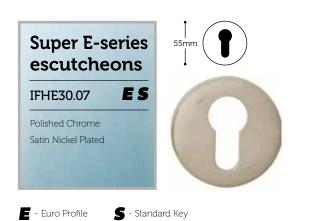












Designer Backplate Furniture

Combining style with the elegance of backplate designs.















Euro profile lock available on request

Note; Bathroom & Standard lock furniture is 57mm centres, Oval profile 48mm and Euro profile 47.5mm.



Traditional Backplate Furniture

Perenial favourites, our range of traditional lever on backplate designs.

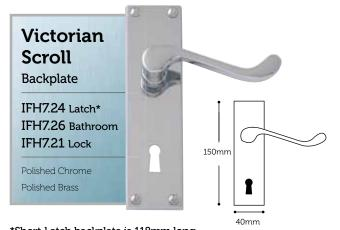


*Short Latch backplate is 118mm long. Euro profile lock available on request.



*Short Latch backplate is 118mm long.

Oval & Euro profile lock available on request.



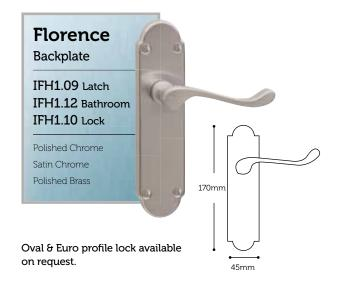
*Short Latch backplate is 118mm long.

Oval & Euro profile lock available on request.



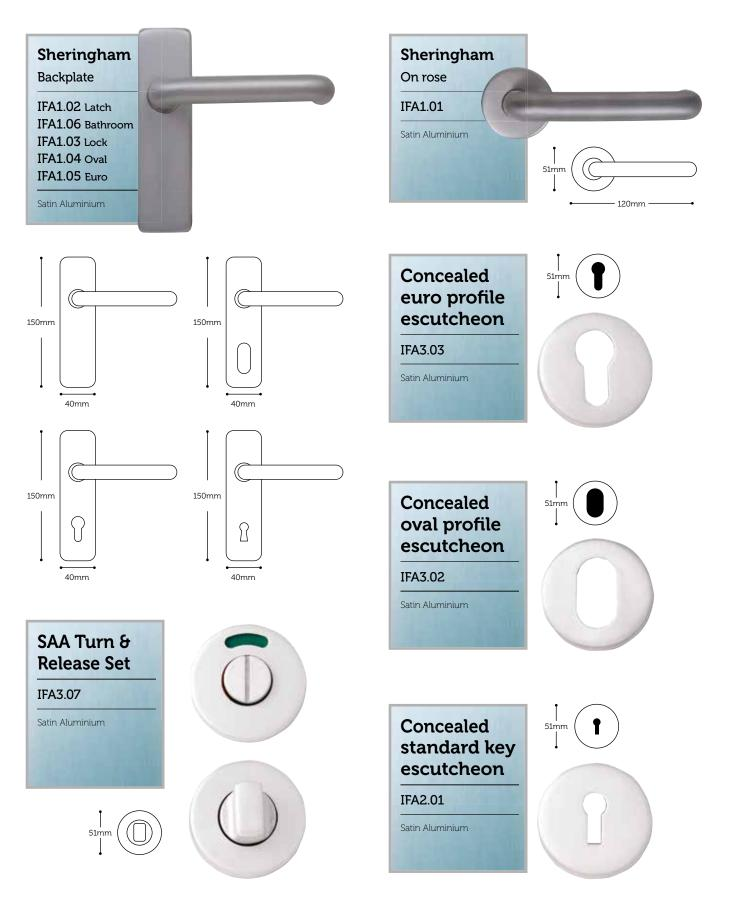


For External Door Furniture see page 30.



Aluminium Range


Functional 19mm diametre round bar return to door SAA lever range.

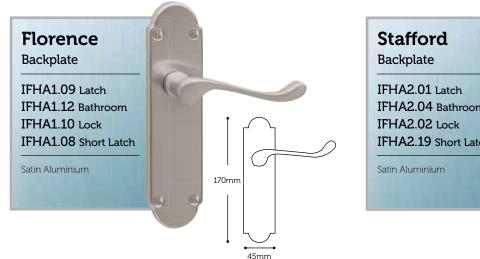


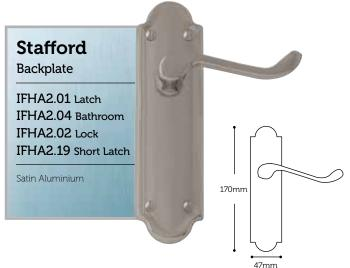


Budget Aluminium Range

Specially aimed at HA properties, these durable SAA lever designs offer options on design.











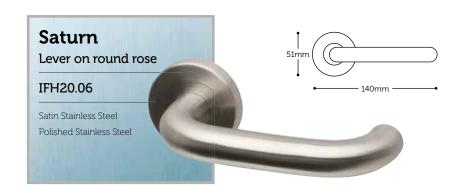


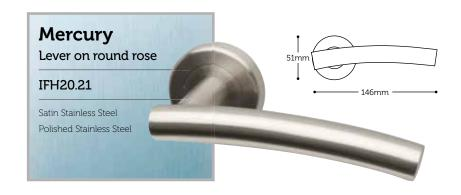
See page 26 for doorstops.

Stainless Steel Collection

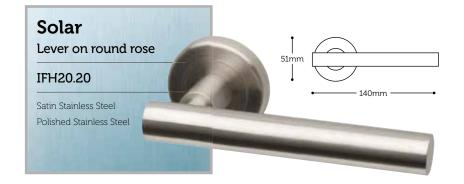
Timeless elegance and functionality of Stainless Steel.









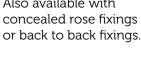




Stainless Steel Collection























Contract Range locks & latches

One of thre most comprehensive ranges of housing quality locks and latches on the market. Fully certified and fire tested so suitable for FD30 doors.



















PB - PVD Polished Brass

PSS - Polished Stainless Steel



All IFM51 range are available with square or radiused forends and strike plates.









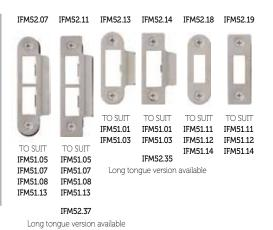




FB1 & FB2 mortice deadlock
IFM17.05 - FB2 IFM17.06 - FB1
Keys can be purchased separately

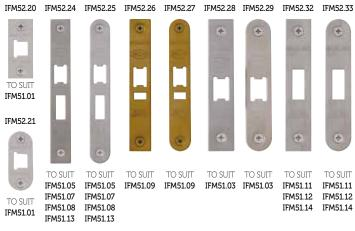


rounded & square		
IFM52.07	VV	
IFM52.11	VV	
IFM52.13	VV	
IFM52.14	VV	
IFM52.18	VV	
IFM52.19	VV	
IFM52.35	VV	
IFM52.37	VV	





Forends rounded & square		
IFM52.20	VV	
IFM52.21	V V	
IFM52.24	V V	
IFM52.25	VV	
IFM52.26	VV	
IFM52.27	V V	
IFM52.28	V V	
IFM52.29	V V	
IFM52.32	V V	
IFM52.33	VV	



Satin stainless steel accessories are available to special orders.

Nylon l avalable se	Box Keeps eperatly
IFM52.17 to s	uit IFM51.01
	IFM51.03
IFM52.08 to s	suit IFM51.05
	IFM51.07
	IFM51.08
	IFM51.13

For locks for external doors see page 31.

CE Marked Hinges

Fully CE marked range of butt hinges, fire tested therefore suitable for FD30 doors.







































Easy to Adjust Available square or radiused corners.




Light Duty Hinges































guicksemble

Patented Adjustable Hinges

Hinge cradles are secured to the door frame with the corresponding hinge receivers fitted to the door leaf. Installation, or hanging of the door, is then carried out simply by 'snapping' the door receivers onto the hinge jamb. Once in place the relative door position can be adjusted to ensure an optimum fit within the doorframe.

- Vertical adjustment allows the door to be moved up or down +/- 2.5mm (This feature only applies to 3D hinges)
- Horizontal adjustment allows the door to be moved left or right +/- 2.5mm
- · Lateral adjustment allows the door to be moved in or out of the doorframe rebate +/- 2.5mm
- · Suitable for: 34 and 44mm thick doors













"Quicksemble's unique 3 way adjustable hinge system offers the installer maximum flexibility during the installation process."

3D ADJ snap in hinge IFL7.44 44mm White Œ 44mm Chrome Plated

Spring Hinge version Suitable for 44mm thick doors IFL7.99

NOTE: Only available as part of our Quicksemble Internal Doorkits.

See our **Internal Door brochure** for more details on doorkits.

2D ADJ snap in hinge IFL73.01/02 34mm White 34mm Chrome

Door Closing Devices



















Full plated covers and arms available.









Bolts and Catches



























Door Stops





Accessories







Escutcheons













Double robe hook IFW11.02 Brass Plated Chrome Plated





Contract Bathroom Fittings



Tube and Fittings

Can be bought in any length and combination to make towel rails, hanging rails, wardrobe rails and shower curtain rails.



All tubes and fittings are available with a 20mm and 25mm diameter. The longest length of tube available is 4000mm. Chrome Plated bathroom fittings are shown here, however, Brass Plated fittings are available on request.



Postal Boxes















suit your needs.

Each box comes complete with 2 keys.

(Extra keys available upon request).

IFSxxxxx

Various sizes and colours available.

Lever Furniture and Letterplates

Whether you need to meet PAS24 Security criteria or not, we have a range of options to suit all budgets.













When a thumbturn cylinder is fitted and the letterplate is 400mm or less away from the thumbturn it is recommended a protection device is fitted



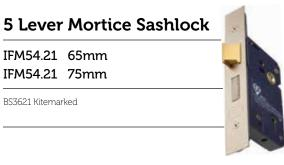


Locks, Cylinders & Hinges











ever Mortice Deadlock

IFM54.20 65mm IFM54.20 75mm

> Satin Stainless Steel Electro Satin

kitemarked cylinders

BS3621 Kitemarked









Accessories

Door Chains







Numerals









Door Knockers











Digital Door Viewer

IFS6.JY8026

3.2" screen

Fits doors from 38mm to 100mm thick Powered by 3xAAA batteries, not included Guards against unwanted visitors. Press the button to see a clear image of your caller before deciding to open your door. No wires or damage to

Convenient for children and the elderly.

Digital Door Viewer with doorbell and memory card

IFS6.JY7002

3.5" screen

Fits doors from 38mm to 70mm thick Powered by 4xAA batteries, not included Door bell function with automatic image pickup 2GB memory card included to save images

Guards against unwanted visitors Press the button to see a clear image of your caller before deciding to open your door.




Gate Furniture

We present a selection of ironmongery products for use on gates, bin stores, outhouses and garages.



For shed security see our Environmental Products Brochure.

What Ian Firth can do for you...




Hardware

Our door furniture cannot be beaten for quality and style.

To request a catalogue please call 01924 438 112

Scan with your smartphone to view the range.






Internal Doors

For the best choice of quality internal doors and doorkits.

To request a catalogue please call 01924 438 112

Scan with your smartphone to view the range.





External Doors

Composite external doorsets from traditional to contemporary.

To request a catalogue please call 01924 438 112

Scan with your smartphone to view the range.





Let Ian Firth be your number one choice for all your door and hardware needs to remove the stress of completing your build.

Can't see what you are looking for?







Environmental

Raise the Eco profile of your build with this range.

To request a catalogue please call 01924 438 112

Scan with your smartphone to view the range.





Building Products

Associated building products to finish your project with ease.

To request a catalogue please call 01924 438 112

Scan with your smartphone to view the range.



To ensure you dont miss any of our vast range, contact us using any of the details on the footer of each page, Alternatively, scan any of the QR codes to access our online versions of the featured documents.



Range Guide

Your one stop shop for the full range.

To request a catalogue please call 01924 438 112

Scan with your smartphone to view the range.



Our range is huge so please send details of what you need and we shall try to fulfill your requirements!



IAN FIRTH HARDWARE LIMITED: Lady Ann House, Shaw Cross Business Park, Dewsbury, West Yorkshire, WF12 7RD.

> Phone: +44 (0)1924 438112 Fax: +44 (0)1924 438033

Company Registration No: 1590577.

11804 06/16 Designed by FCD 0845 6892015























